
HOA1875 Transmissive Sensor

FEATURES

- Choice of phototransistor or photodarlington output
- · Low profile package
- Wide operating temperature range (- 55°C to +100°C)
- 0.200 in.(5.08 mm) slot width



DESCRIPTION

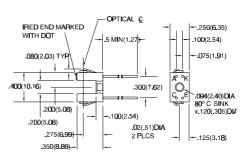
The HOA1875 series consists of an infrared emitting diode facing an NPN silicon phototransistor (HOA1875-001, - 002) or photodarlington (HOA1875-003) encased in a black thermoplastic housing. Detector switching takes place whenever an opaque object passes through the slot between emitter and detector. The HOA1875 series has a 0.050 in.(1.27 mm) dia. detector aperture and employs metal can packaged components. For additional component information see SE1450, SD1440, and SD1410.



Housing material is opaque polysulfone. Housings are soluble in chlorinated hydrocarbons and ketones. Recommended cleaning agents are methanol and isopropanol.
 OUTLINE DIMENSIONS in inches (mm)

 Tolerance
 3 plc decimals
 ±0.010(0.25)

 2 plc decimals
 ±0.020(0.51)



DIM_047.cdr

Honeywell

Honeywell reserves the right to make changes in order to improve design and supply the best products possible.

298

HOA1875

Transmissive Sensor

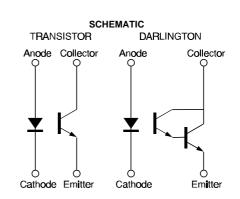
ELECTRICAL CHARACTERISTICS (25°C unless otherwise noted)						
PARAMETER	SYMBOL	MIN	TYP	MAX	UNITS	TEST CONDITIONS
IR EMITTER						
Forward Voltage	VF			1.6	V	l _F =20 mA
Reverse Leakage Current	IR			10	μA	V _R =3 V
DETECTOR Collector-Emitter Breakdown Voltage HOA1875-001, -002 HOA1875-003	V(BR)CEO	30 15			V	Ic=100 μΑ
Emitter-Collector Breakdown Voltage	V(BR)ECO	5.0			V	I _E =100 μΑ
Collector Dark Current HOA1875-001, -002 HOA1875-003	ICEO			100 250	nA	V _{CE} =10 V I⊧=0
COUPLED CHARACTERISTICS On-State Collector Current HOA1875-001 HOA1875-002 HOA1875-003	Ic(on)	0.15 0.6 1.8			mA	Vce=5 V I⊧=30 mA
Collector-Emitter Saturation Voltage HOA1875-001 HOA1875-002 HOA1875-003	Vce(sat)			0.4 0.4 1.1	V	I⊧=20 mA Ic=20 μΑ Ic=80 μΑ Ic=230 μΑ
Rise And Fall Time HOA1875-001, -002 HOA1875-003	t _r , t _f		15 75		μs	Vcc=5 V, Ic=1 mA RL=1000 Ω RL=100 Ω

ABSOLUTE MAXIMUM RATINGS

(25°C Free-Air Temperature unless otherwise noted) Operating Temperature Range -55°C to 100°C

-55°C to 125°C Storage Temperature Range Soldering Temperature (10 sec) 260°C IR EMITTER Power Dissipation 75 mW (1) Reverse Voltage 3 V Continuous Forward Current 50 mA DETECTOR 30 V Collector-Emitter Voltage Emitter-Collector Voltage 5 V Power Dissipation

3 V 50 mA TRANS. DARLINGTON 30 V 15 V 5 V 5 V 75 mW ⁽¹⁾ 75 mW ⁽¹⁾ 30 mA 30 mA

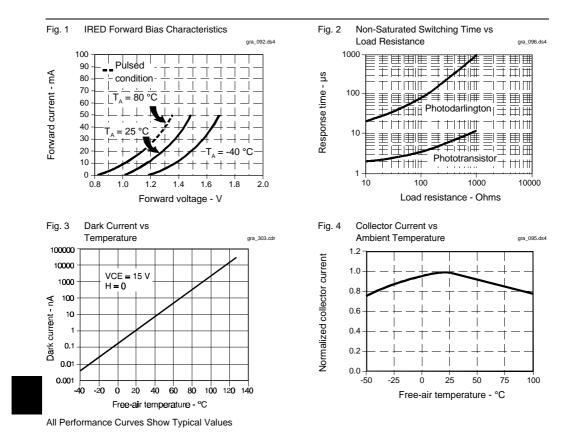


Honeywell reserves the right to make changes in order to improve design and supply the best products possible.

Collector DC Current

Honeywell





Honeywell

Honeywell reserves the right to make changes in order to improve design and supply the best products possible.

300



Honeywell reserves the right to make changes in order to improve design and supply the best products possible.

Honeywell